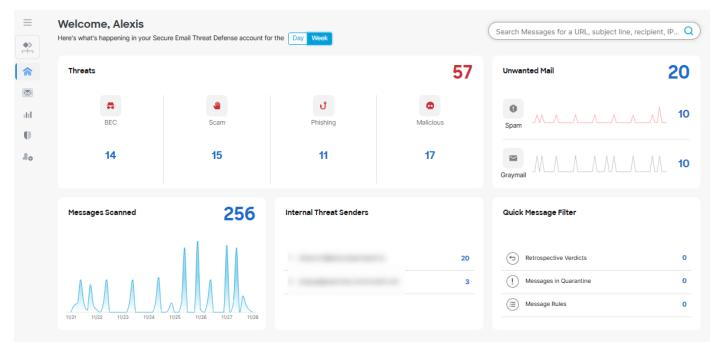
#### ıılıılı cısco

# Coming Soon: Secure Email Threat Defense UI Changes

We will be making changes to the Secure Email Threat Defense interface in the coming weeks and months and want to make sure you are ready for them. These changes are part of Cisco's ongoing efforts to provide a more consistent experience across Cisco Security offerings. This document highlights changes that are on the way.

## Dashboard

The main landing page that has been referred to as the welcome page or home page will be renamed Dashboard.

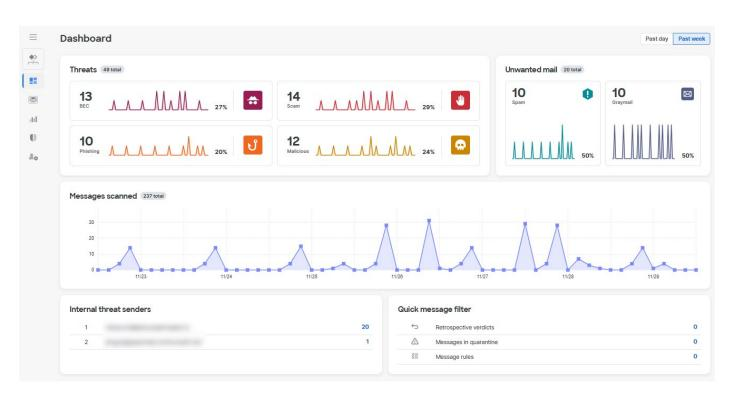


#### Figure 1.

Current Home Page/Dashboard

Important changes to this page will include:

- Universal Search moved to the top page header instead of being lower on the page
- Day/Week toggle moved to the top right corner of the page
- · Redesigned graphs to represent Threats and Unwanted Mail
- Larger and improved graph for Messages Scanned
- · Redesigned Internal Threat Senders and Quick Message Filter widgets



#### Figure 2. New Dashboard

# **Messages Page**

Most changes on the Messages page will be cosmetic, improving the look and feel. Rest assured that the page will work in generally the same way as it does today.

The Messages page quick filters are being redesigned using donut charts for better visualization. You can select which items you want to show in the charts.

Messages	Q. Search URL, subject line, recipient, IP		Day Week Month	Custom Start: Nov 27, 2024 12:00 AM MST End: Nov 27, 2024 11:59 F	PM MST
THREATS 10	BEC 4 Scam 4 Phishing 1 Malicious 1 Quarantine 0	m 3am 4am 5am 6am 7am 8am 9am 10am	Tiam 12pm 1pm 2pm 3pm 4pm 5pm 6pm 7	pm 8pm 10pm 11pm 128 0 0 0 0 0 0 0 0 0 0 0 0 0 0 0 0 0 0 0	
		Messages		Day Week Month Custom <	Nov 28, 2024 13:04 → Nov 29, 2024 13:04 >
		Threats BEC 1 Scan: 1 Philosog 2 Malcous: 2	Messages 23 Total Incoming 7 Incoming 10 Outgoing 10	Trend comparison         Lest 24m           14         • * * * * * * * * * * * * * * * * * * *	← Threats 6 → Messages 23

#### Figure 3.

Current and Future Quick Filters

The redesigned filter panel will be on the right to improve screen real estate use. You can access it above the Action column.

ssages							Day Week Month Custom <	Filters	
								Verdicts	
nreats 10 Total		Messa	ges 43 Total		Trend compa	rison last 24h		All Threats	
	BEC: 2		🗌 📕 Incoming: 15		28		• Thu, Nov 28	SEC	
	Scam: 2		Internal: 0					Scam	
	Phishing: 3 Malicious: 3		Outgoing: 28		0			Phishing	
					4pm	6pm 8pm 10p	om 12am 2am 4am 6an	Malicious	
								Spam	
								Graymail	
Q Search	l	Filters 43 results as of Nov 21	8 2024 03:35 PM MST					Neutral	
Verdict	Action	Rule	Received	Sender ()		Recipients	Subject	No Verdicts	
) —	-	<u></u>	Nov 28 2024 09:30 AM MST	1.000			Yet another phishing mail	Last action	
) —	-	—	Nov 28 2024 08:36 AM MST				Test phishing 2	Move to Junk	
) —		0	Nov 28 2024 08:04 AM MST				8 5 Testing phishing mail	Move to Trash  Move to Inbox	
	7 <u>~</u>		Nov 28 2024 07:49 AM MST				Ø 🗇 Test email with file test_el	Move to Ruarantine	
Graymail	-	—	Nov 28 2024 03:07 AM MST				8	Delete	
Phishing	-		Nov 28 2024 03:06 AM MST				8	No Actions	
Spam	7 <u>14</u>		Nov 28 2024 03:06 AM MST				8	Message rules	
Malicious	-		Nov 28 2024 03:06 AM MST				ð	Allow List	
Malicious	-	1.000	Nov 28 2024 03:04 AM MST				8	Verdict Override	
Spam		2 <del>73</del> 0	Nov 28 2024 03:04 AM MST				Ø	<ul> <li>Bypass Analysis</li> <li>No Rules</li> </ul>	
Phishing	-		Nov 28 2024 03:04 AM MST				ø	Verdict Indicators	
Phisning	_		Nov 27 2024 11:24 PM MST				Ø		
								Indicators	
-			Nov 27 2024 11:24 PM MST				đ	All	

#### Figure 4.

New Messages Page with Filter showing

Additional important changes to this page will include:

- Improved date toggle.
- Quick filters no longer need to be expanded or collapsed; they will scroll with the page.
- Messages search bar moved below the quick filters.
- New gear icon in the top right of the messages table to show/hide some columns.
- Improved reclassification/remediation bar. Cancel and Update actions moved to the far left of the bar.
- Copy action permanently available next to message Sender, Recipients, and Subject.
- Improved navigation for messages available on the right-hand side ellipses: view the email report, go to email preview, download email, or go to conversation view.

### **Impact Report**

The Impact report will be redesigned to better show the impact Secure Email Threat Defense is having on your business.

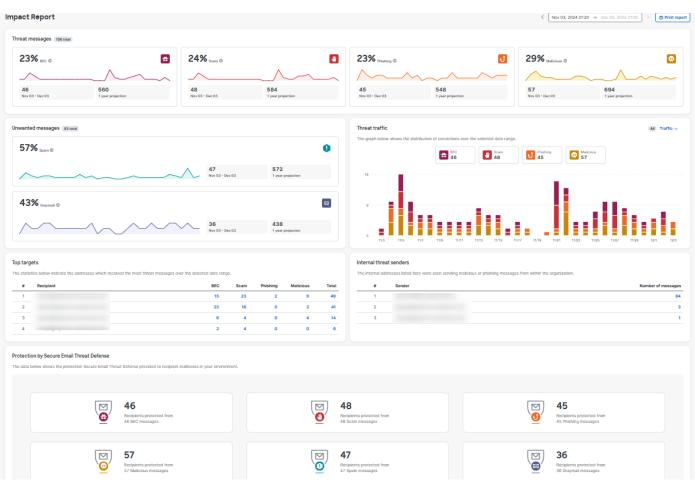
96 Threat Mess	iges								83 Unwanted Messages	
BEC (23%)		4 Scam (24%)			ປ Phishing (23)	K)	Malicious (2	256)	0	47 57 Nov 03 - 1 yee Dec 03 - 0 proje
ess Email Compromise ( I engineering and intrusi ige to the organization.	BEC) are sophisticated scams that use an techniques to cause financial	Scams are focused on causing techniques such as lottery or	g financial harm to individ axtortion fraud.	uals using	These messages have bee minicking legitimate servic information such as user n and more.	in convicted of fraudulently tes in an attempt to acquin ames, passwords, credit co	copying or These messages have be sensitive supporting the delivery or d numbers,	en convicted of containing, serving, or propagation on malicious software.	Spam	Dec 03 proj
5 03 - Dec 03	560 1 year projection	48 Nov 03 - Dec 03	584		45 Nov 03 - Dec 03	548 1 year projection	57 Nov 03 - Dec 03	694 1 year projection	Graymail	36 43 Nov 03 - 1 ywi Dec 03 - prej
Targets							Threat Traffic			
tatistics below indicate	he addresses which received the most the	reat messages over the selected da	de range. Scam	Phishing	Malicious	Totals	The graph below shows the distribution of con	victions over the selected date range.		🗸 Incoming 💟 Internal 📝 Outs
		15	23	2	9	49				
		23	16	0	2	41				
		6	4	0	4	14				
								9 11/12 11/15	11/18 11/21 11/24	اداأأ
								BEC: 48 Scam: 4	48 Phishing: 45 Malicious: 57	11/27 11/30
	<b>X'S</b> hare were seen sending malicibus or phish	ing messages from within the orga	nization.				Protection by Secure Email Threa The data before shows the protection Secure E	t Defense		11/27 11/20
ternal addresses listed		ing messages from within the orge	nization.		Number of M	fessages Sent		t Defense meil Threat Defense provided to recipient meil		
itemal addresses listed		ing messages from within the organ	nization.		Number of M	fesseges Sent 84		t Defense		11,227 11,530 48 Macijanta protectad form
ternal addresses listed		ing messages from within the orga	nization.		Number of M	84 3	The date below shows the protection Secure E	t Defense mail Threat Defense provided to recipient mail 46 Decisients contextual from		48 Residents antested from
rnal Threat Sendi		ing messages from within the organ	nization.		Number of M	84	The date below shows the protection Secure E	t Defense mail Threat Defense provided to recipient mail 46 Decisients contextual from		48 Received and activity

#### Figure 5.

Current Impact Report

Improvements and updates to the Impact Report will include:

- Improved date toggle.
- Relocated Print button next to the date toggle.
- Graphical representation for threat messages including better highlighted percentages for each threat type.
- Improved graphs and colors for Unwanted Messages including better highlighted percentages.
- Improved Threat Traffic Widget that is higher on the report page. The new graph is more detailed and indicates threat type by color.
- Potentially Compromised Accounts renamed Internal Threat Senders.
- Protection by Secure Email Threat Defense with improved cards and icons.

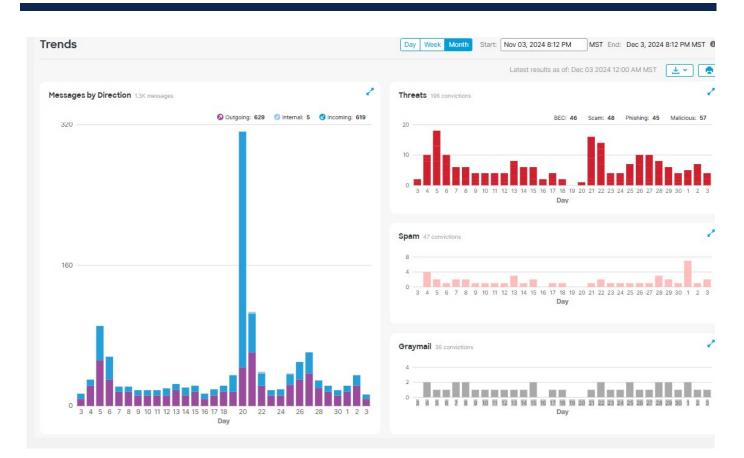


#### Figure 6.

Improved Impact Report

### Trends

The Trends report will be redesigned with new colors and charts that are easier to navigate and quickly understand.



#### Figure 7. Current Trends

Important changes to the trends page will include:

- Improved date toggle.
- Improved and more detailed Threats graph that differentiates threat type by color. New cards show percentages of each type of threat.
- Relocated Print and Download buttons next to the date toggle.
- New donut charts for Threats by direction and Remediations.
- Messages by direction as a line chart, which replaces the stacked bar chart.

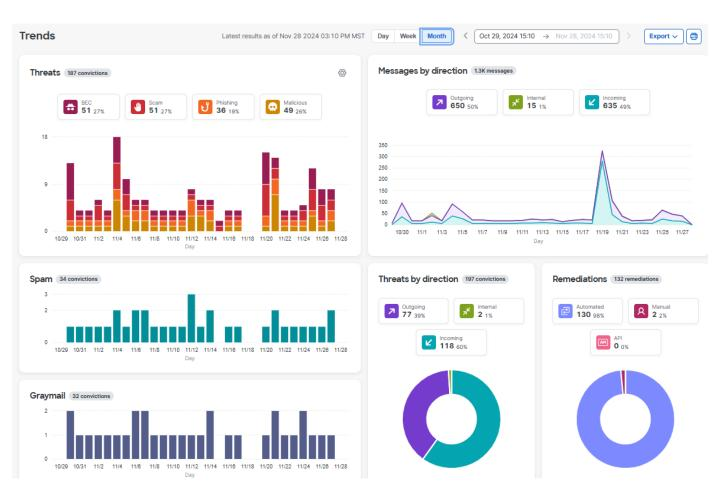


Figure 8. Updated Trends

### More to Come

Changes to the Policy and Administration pages are under development and will be applied in the next few months.

Americas Headquarters Cisco Systems, Inc. San Jose, CA Asia Pacific Headquarters Cisco Systems (USA) Pte. Ltd. Singapore Europe Headquarters Cisco Systems International BV Amsterdam, The Netherlands

Cisco has more than 200 offices worldwide. Addresses, phone numbers, and fax numbers are listed on the Cisco Website at https://www.cisco.com/go/offices.

Cisco and the Cisco logo are trademarks or registered trademarks of Cisco and/or its affiliates in the U.S. and other countries. To view a list of Cisco trademarks, go to this URL: https://www.cisco.com/go/trademarks. Third-party trademarks mentioned are the property of their respective owners. The use of the word partner does not imply a partnership relationship between Cisco and any other company. (1110R)